STARTUP GUIDE

Unlimited Domains Hosting - Linux

Table of contents

- 1. Features
- 2. Sign up for Web Services
- 3. Sign up for Multi Domain Linux Hosting
- 4. Set up your Multi Domain Linux Hosting Set price
 Display it on your supersite
 5. Purchase process
 Add a customer account
 Purchase a hosting package
 - Activate your order
 - 6. Manage your Multi Domain Linux Hosting
 - Access your cPanel
 - Add-on domains
 - Change name servers

HOSTING FEATURES

Features of Multi Domain Linux Hosting

Linux Based hosting which supports multiple domains under one cPanel account

Unlimited Bandwidth and Disk space

Supports ASP.Net 4.0, MySQL 2008, MYSQL 5.1.60, PHP 5.2/5.3/5.4/5.5/5.6, CentOS 5.8 64-bit

Install Wordpress, Joomla, Drupal and several other applications through cPanel

Sign Up for Web Services

Sign up for web services

Control Panel >> Settings >> Manage Products and Pricing

Settings	Tools	
Manage Products and Pricing		
Branding Set	tings	
Interface Set	ings	
Finance & Bil	lling	•
Products	•	
Other Brandi	ng Settings	•
Sub-Reseller	Signup	
System Notifi	cations	•
Legal Agreer	ments	
Company Us	ers	•
API		

Single Domain Linux Hosting

Single Domain Windows Hosting

Multi Domain Windows Hosting

🛕 Reseller Linux Hosting

Reseller Windows Hosting

Hosted in USA

 Sub-Resellers
 Sub-Resellers

 Plan Name
 Plan Specifications
 Selling Status for Customers
 Action

 Pro

 Unlimited Add-on Domains
 Unlimited Disk Space
 Unlimited Bandwidth
 Compatible Add-ons
 Selling
 Manage Price
 Manage Price</li



Status: Selling Change

SET UP YOUR PACKAGE

Set Up Your Package

Set Price & Create Slabs

Settings	Tools		
Manage Products and Pricing			
Branding Set	tings		
Interface Sett	ings		
Finance & Bil	×		
Products	×		
Other Brandi	ng Settings	•	
Sub-Reseller	Signup		
System Notifi	•		
Legal Agreer	nents		
Company Us	ers	•	

Single Domain Linux Hosting	
Single Domain Windows Hostir	g
Aulti Domain Linux Hosting	
Multi Domain Windows Hosting	
Asseller Linux Hosting	
and the seller Windows Hosting	

Plan Name	Plan Specifications	Selling Status for Customers	Action
Pro	 Unlimited Add-on Domains Unlimited Disk Space Unlimited Bandwidth Compatible Add-ons 	Selling	Manage Price
Business	 2 Add-on Domains Unlimited Disk Space Unlimited Bandwidth Compatible Add-ons 	Selling	Manage Price

Set Price & Create Slabs

Pricing		Add	Renew	Dedicated IP 🕐	Action
	Your Cost Price	USD 6.49 / month	USD 6.49 / month	USD 3.99 / month	
3 Months	Selling Price USD	Per Month 7.79 3 Months 23.37	Per Month 7.79 3 Months 23.37	Per Month 4.79 3 Months 14.37	
	Your Cost Price	USD 6.49 / month	USD 6.49 / month	USD 3.99 / month	
6 Months	Selling Price USD	Per Month 7.79 6 Months 46.74	Per Month 7.79 6 Months 46.74	6 Months 28.74	Delete
	Your Cost Price	USD 6.49 / month	USD 6.49 / month	USD 3.99 / month	
12 Months	Selling Price USD	Per Month 7.79 12 Months 93.48	Per Month 7.79 12 Months 93.48	12 Months 57.48	<u>Delete</u>
24 months Add Slab A					

Set Up Your Package

Display it on your SuperSite

Settings	Tools				
Manage Products and Pricing					
Branding Settings					
Interface Settings					
Finance & Billing					
Products	×				
Other Branding Settings					
Sub-Reseller Signup					
System Notifications					
Legal Agreements					
Company Users					

SuperSite & PartnerSite \checkmark SuperSite 2 > PartnerSite > Control Panel > Control Panel - Shopping Cart > Integration > Branded URL Prefix > Whois Format >

Preview the new SuperSite 2

Customize SuperSite 2 Edit the HTML, CSS, images and various other aspects of every page of the SuperSite 2 with our robust Admin Panel. Launch Customization Panel Brand URLs

Partially-Branded URL Your Customers can access the SuperSite 2 with this partially-branded URL:

http://okol615381.supersite2.myorderbox.com

Change Prefix

Supersite 2 Admin Area Dashboard Reload Cache Reseller Details Settings Coupon Engine SuperSi

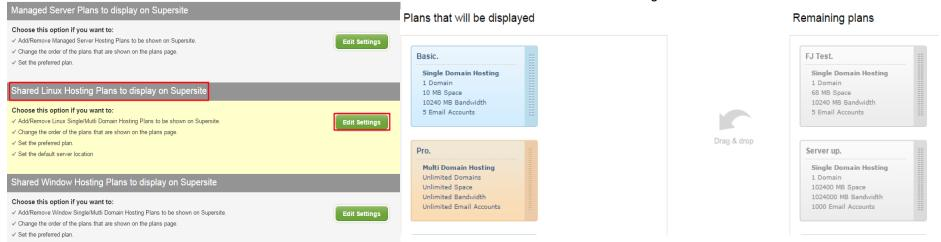
Dashboard



Set Up Your Package

Display it on your SuperSite

You can now see all the Products.Click on Edit settings, next to Shared Linux Hosting.

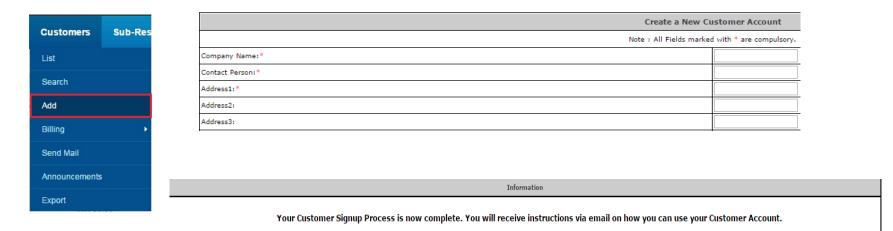


Just drag and drop the plans that you wish to display on your SuperSite. Do not forget to reload cache after all your settings.

Purchase Multi-Domain Linux Hosting

Purchase Process

Add a Customer Account

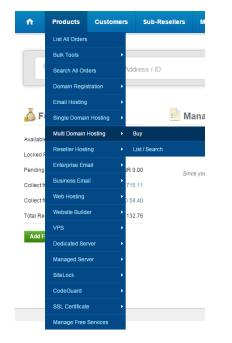


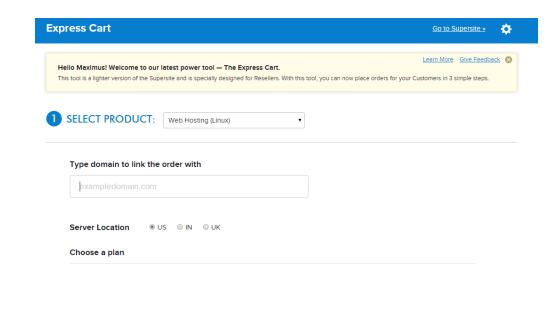
Your Customer Id is 13412033

<u>Click here</u> to login to your Customer Control Panel now >>

Purchase Process

Purchase a Hosting Package

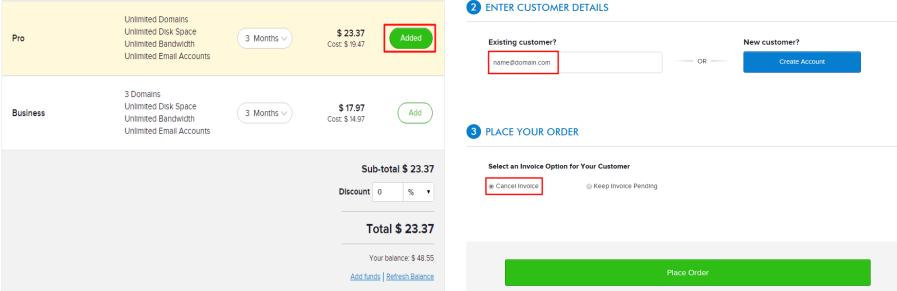




Purchase Process

Purchase a Hosting Package

Keep the Invoice – if you wish to remind your customer that he/she needs to pay you Cancel the Invoice– if you have already received payment or you are purchasing it for yourself.

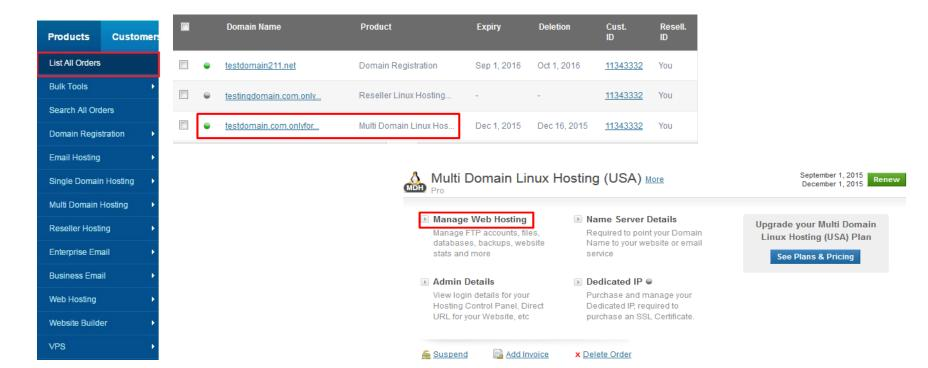


Once placed, the amount will be deducted from your Available Balance and the order will be activated for your Customer

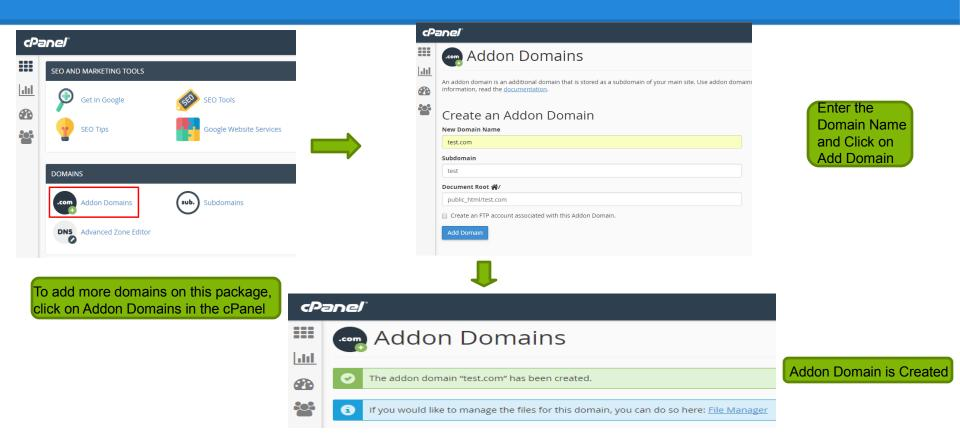
Manage Your Package

Manage your hosting package

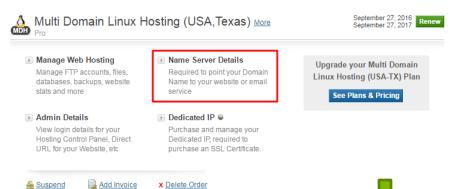
Access your cPanel



Addon Domains



Change Name Servers



Here, you would find the list of Name Servers you need to set for your domain name

J

Point your Domain Name to your Hosting package using one of the options below.



OR

 Option 2: Add the following records to your Domain Name's existing Name Servers

mukhtadir.in	IN	A	208.91.198.106
*.mukhtadir.in	IN	A	208.91.198.106
www.mukhtadir.in	IN	A	208.91.198.106
mukhtadir.in	IN	M×	mukhtadir.in

Alternatively, if you wish to retain the Name Servers of your domain name instead of using ResellerClub's Name Servers, you would need to add the DNS Records listed on this page, on your existing Name Servers.

That's It!

You are now all set to Kick-Start your **Web** Hosting Business